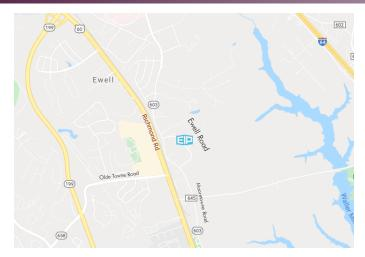
OFFICE | WAREHOUSE PRE-LEASING 15,000SF NEW CONSTRUCTION



EWELL INDUSTRIAL PARK | YORK COUNTY, VA 23188





BERKSHIRE HATHAWAY

HomeServices

Towne Realty

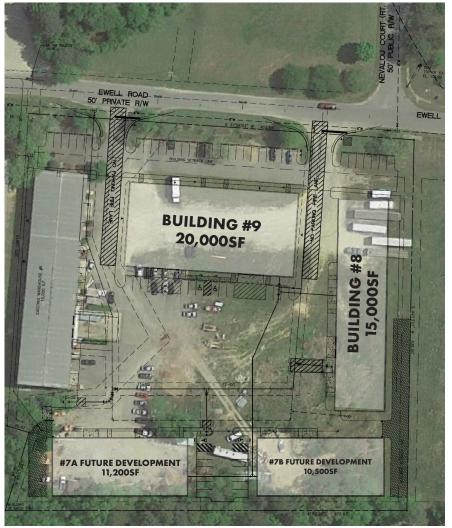
COMMERCIAL DIVISION

JANET MOORE, CCIM
D: 804.467.9491
O: 757.645.4500
JANET.MOORE@BHHSTOWNE.COM

PRELIMINARY PROPERTY FEATURES

- BUILDING 8: NEW CONSTRUCTION -15,000SF
 - Two 3,000sf (50'x60') units
 - Six 1,500sf (25'x60') units
 - Estimated delivery 2021
- BUILDING 9: NEW CONSTRUCTION 20,000SF
 - 5,000sF unit available
 - Estimated delivery Fall 2020
- Ratio of Office to Warehouse ~1:2
- Zoned limited Industrial
- James City County Authority water
- Ample paved and lighted parking
- Join Alewerks Brewing Company, Cunningham Contracting, Batchelder & Collins, WJCC Public Schools, Loomcraft Mill, Somerset Steel Erection, Harry's Mobile Repair, and more!

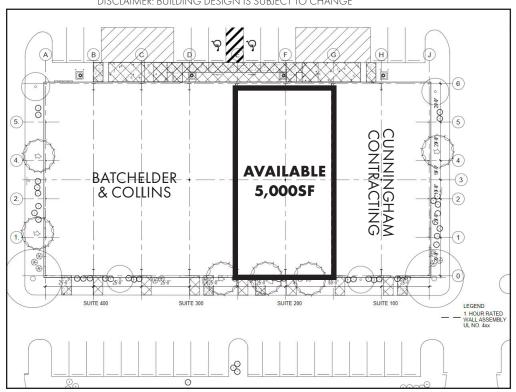
TRAFFIC COUNTS: 13,000 Richmond Road 8,400 Mooretown Road



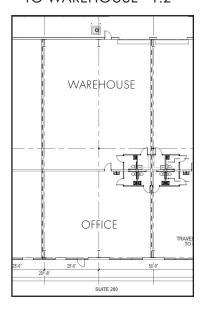
BUSINESS GROWTH GRANT OPPORTUNITY WITH YORK COUNTY UP TO \$2,500

PRE-LEASING NEW CONSTRUCTION BUILDING #8 15,000 SF

DISCLAIMER: BUILDING DESIGN IS SUBJECT TO CHANGE



RATIO OF OFFICE TO WAREHOUSE ~1:2



Ewell Road



PROPOSED PROPERTY DETAILS

- 1,500sf, 3,000sf, and 5,000sf Units
- Ceiling height warehouse 20'; office 9'
- Loading: Grade level overhead door 14'x14' (5,000sf unit)
- 3 Phase power
- Split system heat pump; warehouse gas heat
- One restroom for 1,500sF units,
 Two restrooms for 3,000sF units
- Nesting PO Boxes, FedEx & UPS shipping lockers
- Contractor laydown yards available

DEMOGRAPHICS	1 мі	5 мі	10 мі
POPULATION	3,726	60,655	109,273
HOUSEHOLDS	1,352	23,307	42,266
AVERAGE INCOME	\$ <i>7</i> 1,595	\$80,319	\$84,085
DAYTIME POPULATION	7,043	72,992	113,648

PROPOSED NEW SIGNAGE



EWELL INDUSTRIAL PARK





BERKSHIRE HATHAWAY

HomeServices

Towne Realty

COMMERCIAL DIVISION

WWW.JANETMOORECCIM.COM